

1 M600 ELEVATION DETAILS SCALE: 1/2" = 1'-0"

SMOKE GUARD<sup>®</sup>

> 287 N. Maple Grove Boise, ID 83704 800.574.0330 www.smokeguard.com

DEPLOYED.

- M600 GENERAL NOTES:
  1. CLIENT TO PROVIDE CONTINUOUS MOUNTING SURFACE FOR STRUCTURAL AND SHEET METAL ATTACHMENT.
- ORDER LENGTHS TO BE AT 1/4" INCREMENTS ONLY.
- DIMENSIONS DO NOT INCLUDE HEADS OF EXTERNAL FASTENERS.
   SMOKE RATING FOR ENCLOSURE ABOVE
- HOUSING DESIGNED BY OTHERS. . INTERNAL MOTORS ARE ACCESSIBLE THROUGH HOUSING OPENING WHEN UNIT IS

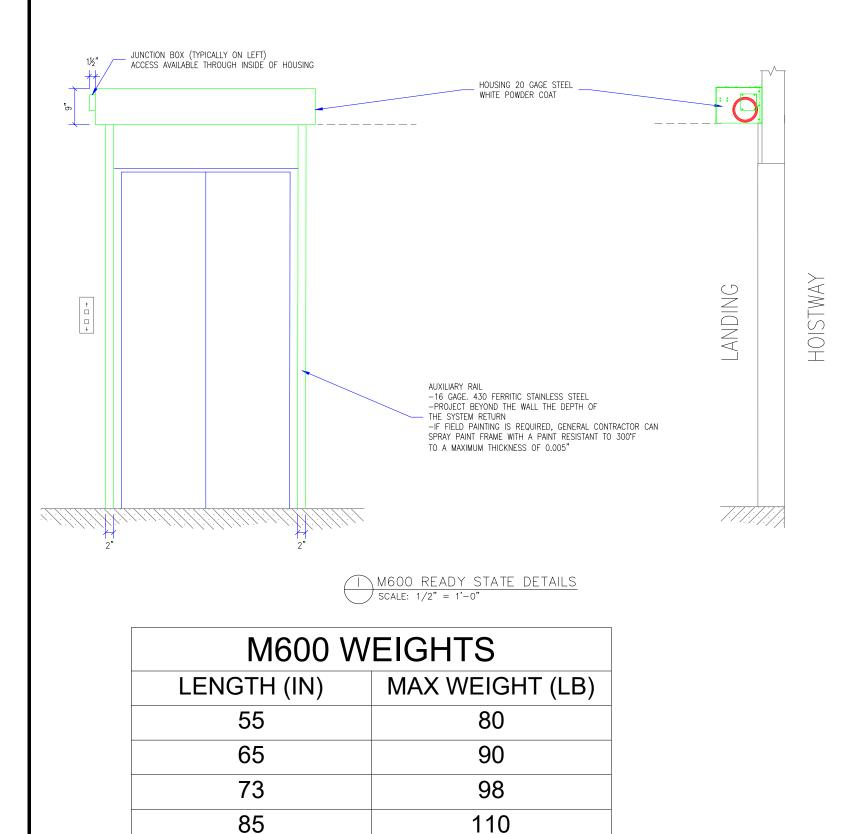
REVISION REVISION DESCRIPTION DATE D1 9.16.20 INITIAL RELEASE

ONFIGURATION: ----ROJECT: ----

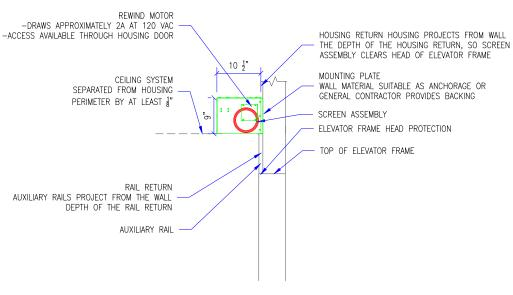
DESIGN SET: D1 B IODEL: M600 600 ELEVATION DETAILS

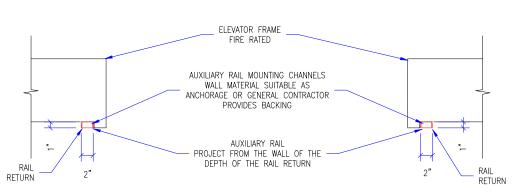
TLM

THESE DRAWINGS SHOW OUR INTERPRETATION OF THE PRINCIPAL PLANS AND SPECIFICATIONS. THEY ARE SUBMITTED AS CHECK PRINTS REQUIRING REVIEW AND POSSIBLE REVISIONS TO DETAILS AND/OR DIMENSIONS. BEFORE FABRICATION OF MATERIALS CAN BEGIN, DRAWING PACKAGE MUST MATCH O.P.M. ORDER AND BE RETURNED SIGNED AND DATED. IF THERE ARE SIZE DISCREPANCIES BETWEEN THIS DRAWING PACKAGE AND O.P.M. ORDER THESE DRAWING SUPPERCEDE O.P.M. DIMENSIONS. IF CONSIDERABLY DIFFERENT, A RE-SUBMITTAL OF O.P.M. ORDER WILL BE REQUIRED. THIS SIGNATURE INDICATES PURCHASER'S FULL ACCEPTANCE OF DETAILS SHOWN AND THE PRODUCT IN CONFORMANCE TO SAME. THESE DESIGNS AND DRAWINGS ARE THE EXCLUSIVE PROPERTY OF SMOKE GUARD, INC. AND ARE NOT TO BE USED OR DUPLICATED WITHOUT



140





M600 HEADBOX DETAIL

M600 SIDE GUIDE DETAILS SCALE: 3/4" = 1'-0"

THESE DRAWINGS SHOW OUR INTERPRETATION OF THE PRINCIPAL PLANS AND SPECIFICATIONS. THEY ARE SUBMITTED AS CHECK PRINTS REQUIRING REVIEW AND POSSIBLE REVISIONS TO DETAILS AND/OR DIMENSIONS. BEFORE FABRICATION OF MATERIALS CAN BEGIN, DRAWING PACKAGE MUST MATCH 0.P.M. ORDER AND BE RETURNED SIGNED AND DATED. IF THERE ARE SIZE DISCREPANCIES BETWEEN THIS DRAWING PACKAGE MUST MATCH 1.P.M. ORDER AND ORDER, THESE DRAWING SUPERCEDE 0.P.M. DIMENSIONS. IF CONSIDERABLY DIFFERENT, A RETURNED SIGNED AND ORDER WILL BE REQUIRED. THIS SIGNATURE INDICATES PURCHASER'S FULL ACCEPTANCE OF DETAILS. SHOWN AND THE PRODUCT IN CONFORMANCE TO SAME. THESE DESIGNS AND DRAWINGS ARE THE EXCLUSIVE PROPERTY OF SMOKE GUARD, INC. AND ARE NOT TO BE USED OR DUPLICATED WITHOUT



287 N. Maple Grove Boise, ID 83704 800.574.0330

www.smokeguard.com

M600 GENERAL NOTES: CLIENT TO PROVIDE CONTINUOUS MOUNTING
SURFACE FOR STRUCTURAL AND SHEET METAL ATTACHMENT.

- 2. ORDER LENGTHS TO BE AT 1/4" INCREMENTS ONLY.
- DIMENSIONS DO NOT INCLUDE HEADS OF
- . SMOKE RATING FOR ENCLOSURE ABOVE
- HOUSING DESIGNED BY OTHERS.
  INTERNAL MOTORS ARE ACCESSIBLE
- THROUGH HOUSING OPENING WHEN UNIT IS DEPLOYED.

REVISION			
REVISION NUMBER	REVISION DATE	REVISION DESCRIPTION	
D1	9.16.20	INITIAL RELEASE	

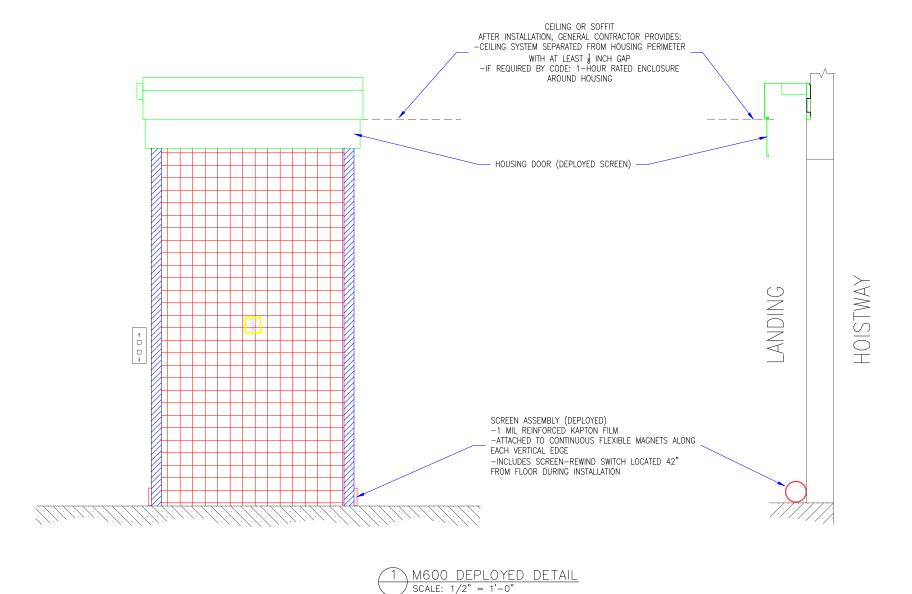
ONFIGURATION: ----PROJECT: ----

B

600 READY STATE DETAILS DRAWN:

TLM 9.16.2

109



SMOKE S G GUARD

287 N. Maple Grove Boise, ID 83704 800.574.0330

www.smokeguard.com

M600 GENERAL NOTES:

1. CLIENT TO PROVIDE CONTINUOUS MOUNTING SURFACE FOR STRUCTURAL AND SHEET METAL ATTACHMENT.

- 2. ORDER LENGTHS TO BE AT 1/4" INCREMENTS ONLY.
- DIMENSIONS DO NOT INCLUDE HEADS OF EXTERNAL FASTENERS.
- 4. SMOKE RATING FOR ENCLOSURE ABOVE
- HOUSING DESIGNED BY OTHERS.

  5. INTERNAL MOTORS ARE ACCESSIBLE
  THROUGH HOUSING OPENING WHEN UNIT IS
  DEPLOYED.

REVISION			
REVISION NUMBER	REVISION DATE	REVISION DESCRIPTION	
D1	9.16.20	INITIAL RELEASE	

ONFIGURATION: ----

PROJECT: ---DIST.: ----

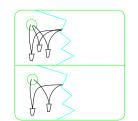
DESIGN SET: D1

MODEL: M600
SHEET TITLE:
M600 DEPLOYED DETAILS

DRAWN: TLM 9.16.20

THESE DRAWINGS SHOW OUR INTERPRETATION OF THE PRINCIPAL PLANS AND SPECIFICATIONS. THEY ARE SUBMITTED AS CHECK PRINTS REQUIRING REVIEW AND POSSIBLE REVISIONS TO DETAILS AND/OR DIMENSIONS. BEFORE FABRICATION OF MATERIALS CAN BEGIN, DRAWING PACKAGE MUST MATCH O.P.M. ORDER AND BE RETURNED SIGNED AND DATED. IF THERE ARE SIZE DISCREPANCIES BETWEEN THIS DRAWING PACKAGE AND O.P.M. ORDER, THESE DRAWING SUPERCEDE O.P.M. DIMENSIONS. IF CONSIDERABLY DIFFERENT, A RE-SUBMITTAL OF O.P.M. ORDER WILL BE REQUIRED. THIS SIGNATURE INDICATES PURCHASER'S FULL ACCEPTANCE OF DETAILS SHOWN AND THE PRODUCT IN CONFORMANCE TO SAME. THESE DESIGNS AND DRAWINGS ARE THE EXCLUSIVE PROPERTY OF SMOKE GUARD, INC. AND ARE NOT TO BE USED OR DUPLICATED WITHOUT PERMISSIONS.

## HOUSING JUNCTION BOX DETAIL (ACCESS AVAILABLE THROUGH INSIDE OF HOUSING)



100-240 VAC BY OTHERS GREEN-YELLOW--GROUND BLUE--NEUTRAL BROWN--HOT

LOW VOLTAGE CONNECTIONS
-FROM SMOKE DETECTOR
-BY OTHERS

100-240VAC POWER (50/60 HZ, 5A MAX):
FOR MOTOR REWIND/RETRACTION OF
SCREEN AFTER DEPLOYMENT. BY OTHERS:
-PROVIDE CONDUIT AND WIRE
-(AFTER UNIT IS INSTALLED) REMOVE
TEMPORARY PLUG AND WIRE VAC TO HIGH
VOLTAGE WIRES IN THE JUNCTION BOX ON
THE SIDE OF THE HOUSING
-PROVIDE GROUND

HOUSING JUNCTION BOX

HOUSING JUNCTION BOX (ACCESS THROUGH INSIDE OF HOUSING)

THIS DRAWING ILLUSTRATES THAT UP TO 4 HOUSINGS CAN BE WIRED, IN PARALLEL, TO THE SAME END-OF-DIODE AT AN INITIATING DEVICE (SMOKE DETECTOR) AUXILIARY CONTACT.

120VAC

SMOKE DETECTOR (UL 268 COMPLIANT) BY OTHERS:

-PROVIDE A NORMALLY OPEN AUXILIARY CONTACT THAT IS

ACTIVATED WHEN THE SMOKE DETECTOR GOES INTO ALARM. THIS

CONTACT DOES NOT ACTIVATE ON GENERAL BUILDING ALARM.

-(WHEN THERE ARE MULTIPLE—UNIT SYSTEM IN A COMMON AREA

THAT ARE ACTIVATED BY A SINGLE SMOKE DETECTOR); WIRE UP

TO 4 SMOKE GUARD UNITS TO A SINGLE SMOKE DETECTOR,

IN PARALLEL. MULTIPLE UNITS ON A COMMON FLOOR THAT ARE

ACTIVATED BY THE SAME SMOKE DETECTOR REQUIRE ALARM

CIRCUIT WIRING FROM THE DETECTOR TO EACH UNIT. THE PRINTED

CIRCUIT BOARD IN EACH HOUSING MUST SEE THE END—OF—LINE

DIODE ON THE SMOKE DETECTOR.

END-OF-LINE DIODE:
BY OTHERS:
-INSTALL END-OF-LINE DIODE
(FURNISHED BY SMOKE GUARD)
AT INITIATING DEVICE.
-IN PARALLEL WITH THE NORMALLY
OPEN AUXILIARY CONTACT.

-PROVIDE AN ALARM CIRCUIT FROM THE NORMALLY OPEN AUXILIARY CONTACT OF THE SMOKE DETECTOR TO THE LOW VOLTAGE WIRES IN THE JUNCTION BOX ON THE SIDE OF THE HOUSING, USING STRANDED WIRES, IN RACEWAYS OR CONDUIT.

-(AFTER UNIT IS INSTALLED) TERMINATE THE SMOKE DETECTOR WIRES TO LOW VOLTAGE WIRES IN THE JUNCTION BOX ON THE SIDE OF THE HOUSING.

1 M600 ELECTRICAL DETAILS SCALE: N.T.S.

120VAC

ALL WIRING BY OTHERS

ALARM CIRCUIT: BY OTHERS:


120VAC



287 N. Maple Grove Boise, ID 83704 800.574.0330 www.smokeguard.com

M600 GENERAL NOTES:
1. CLIENT TO PROVIDE CONTINUOUS MOUNTING SURFACE FOR STRUCTURAL AND SHEET

- METAL ATTACHMENT.
  2. ORDER LENGTHS TO BE AT 1/4"
  INCREMENTS ONLY.
- DIMENSIONS DO NOT INCLUDE HEADS OF EXTERNAL FASTENERS.
- 4. SMOKE RATING FOR ENCLOSURE ABOVE
  HOUSING DESIGNED BY OTHERS.
  5. INTERNAL MOTORS ARE ACCESSIBLE
- INTERNAL MOTORS ARE ACCESSIBLE THROUGH HOUSING OPENING WHEN UNIT IS DEPLOYED.



QUOTE: ---CONFIGURATION: ---PROJECT: ----

DESIGN SET: D1

MODEL: M600
SHEET TITLE:

ODEL: M600

HEET TITLE:
500 ELECTRICAL DETAIL

DRAWN: TLM 9.16.2020

B

THESE DRAWINGS SHOW OUR INTERPRETATION OF THE PRINCIPAL PLANS AND SPECIFICATIONS. THEY ARE SUBMITTED AS CHECK PRINTS REQUIRING REVIEW AND POSSIBLE REVISIONS TO DETAILS AND/OR DIMENSIONS. BEFORE FABRICATION OF MATERIALS CAN BEGIN, DRAWING PACKAGE MUST MATCH O.P.M. ORDER AND BE RETURNED SIGNED AND DATED. IF THERE ARE SIZE DISCREPANCIES BETWEEN THIS DRAWING PACKAGE AND O.P.M. ORDER, THESE DRAWING SUPERCEDE O.P.M. DIMENSIONS. IF CONSIDERABLY DIFFERENT, A RE-SUBMITTAL OF O.P.M. ORDER WILL BE REQUIRED. THIS SIGNATURE INDICATES PURCHASER'S FULL ACCEPTANCE OF DETAILS SHOWN AND THE PRODUCT IN CONFORMANCE TO SAME. THESE DESIGNS AND DRAWINGS ARE THE EXCLUSIVE PROPERTY OF SMOKE GUARD, INC. AND ARE NOT TO BE USED OR DUPLICATED WITHOUT PREMISSIONS.